Easy Organizer Suite[™] easyFabrics Organizer[™] Module

How to Work with Fabric Charts

Welcome to the **easyFabrics Organizer™** Lessons series. As you follow through each lesson, you will learn new and exciting aspects of the **easyFabrics Organizer™** Module and by the end of the series you will be an expert!

This lesson will show you how to work with Fabric Charts, and how to add, edit and delete them.

Adding a new Fabric

1. To begin, open **Easy Organizer Suite™** and select the **easyFabrics Organizer™** Module from the Module Selecter.



2. If you are in another module, select Modules → easyFabrics Organizer[™] from the menu, or you can click on the **easyFabrics Organizer[™]** icon in the toolbar.

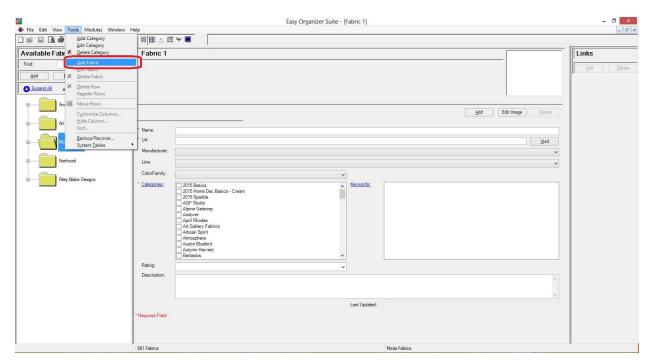
\$					Easy Organizer Suite -	[Design Chart 1]		
👘 File	e Edit View	Tools Modules Wi	indow Help					
0 🗃	: 🔲 🖪 🖨	Module S	elector	x 🖩 🔬 🗟 😪 🛄				
		📩 🔬 easyThrea	ads™					
Ava	ilable Threa	ads easyEmbr	roidery File Organizer™					
Brand	ThreadArt 100%	Paulon						
Find:		easyFabri	cs Organizer™	1				
li		easyWebs	sites Organizer™					
<u>A</u> dd	Thread To Chart	Add Match To Ch	Notes:					
	Swatch Color	Name 🔨						
•	101	White						k to enla Click to enlarge
	102	Black						
	103	Antique White Natural					Add	Edit Delete
	104	Bisque			1			
	107	Light Coral	Original		Match			
	110	Melon	[
	112	Tex Orange	Color Stop Swatch Br	rand Color Name	Color Fa Swatch Brand	Color Name	Color Fa In Inventory? Amount Location	Notes
	118	Ecru						110100
	120	Light Beige						
	121	Old Gold						
	123 124	Maize Light Gold						
	124	Spark Gold						
	123	Rose Tint						
	131	Sweet Pink						
	132	Berry Pink						
	136	Bright Pink						
	137	Ruby Rose						
	138	Medium Rose						
	139	Russet						
	140	Cherrystone						
	141	Mauve						
	147	Deep Coral Christmas Red						
	140	Antique Red						
	145	Cherry Stone						
	151	Pale Yellow						
	152	Lemon						
	154	Yellow						
	156	Pollen Gold						
	161	Nectar						
	162	Almond						
	163	Honey						
	165 166	Rust Flesh						
	165	Illusions V						
<	107	>	<					>
		,	Design Chart 1 - 0 Threads					
			Design Chart 1 - 0 Threads	5			-	

3. To add a new Fabric, select a Category in the Available Fabrics pane first.

For this lesson, let's pick Andover. To select it, click on the Moda Fabrics category in the Available Fabrics tree.

2	Easy Organizer Suite - [Fabric 1]	- 8 ×
♦ Eile Edit View Tools Modules Window	jelp	_ & ×
	※ 前 第 点 岡 写 慶二	
Available Fabrics	Fabric 1	Links
Find:		Add Delete
Add Edit Delete		1000 120000
Expand All Collapse All		
Andover		
At Gallery Fabrics	Add Edit Image Delete	
Prictures Participation	* Name:	
Moda Fabrics	[•] Ud:	
	Manufacture:	
Northcott	Line: V	
Riley Blake Designs	ColorFamily:	
	* Categories: 2015 Branica - Cream A 2015 Syone Dee Basica - C	
	Rating:	
	Last Updated:	
	* Required Field	
	- 981 Fabrics Moda Fabrics	

4. Then click on Tools → Add Fabric from the menu. You can also right click in the Available Fabrics pane and select Add Fabric from the context menu. One other way to add a fabric is to select File → New in the menu or click on the New icon in the toolbar.



5. A new Add/Edit Fabric form will open in the center pane.

A		Easy Organizer Suite - [Marble Swirls]	- 🗇 🗙
♦ Eile Edit View Tools Modules Window I			_ 8 ×
	×■日本日	¥ 📕	
Available Fabrics	Fabric 1		Links
Find:			Add Delete
Add Edit Delete			1200 120000
Expand All Collapse All			
Andover			
		<u>A</u> dd Edit Image <u>D</u> elete	
Art Gallery Fabrics	* Name:		
Moda Fabrics	* Url:	<u>V</u> eit	
	Manufacturer:	v	
Northcott	Line:	v	
Riley Blake Designs	ColorFamily:	v	
	* <u>Categories</u> ;	2015 Boards Kerwords. 2015 Jone Roe Basics - Cream A 2015 Sparkle AGF Studio AGF Studio Agenerative Studio Agenerative Studio Agenerative Studio And Studio Agenerative Studio Ard Studio Agenerative Studio Ard Studio Agenerative Studio Ard Studio Agenerative Studio Artista Spint Battodio Autor Studiord Studio Autor Studiord V	
	Rating:	v	
	Description:		
		Last Updated:	
	* Required Field		
	- 981 Fabrics	Moda Fabrics	

Now let's enter some information about the Fabric.

For this lesson, we'll enter this information in the Add/Edit Fabric form:

Name: Marble Swirls

Url: http://www.easyorganizersuite.com/moda-marble-swirls.jpg

Manufacturer: Moda Fabrics

Line: Austin Bluebird

Color Family: Purple

Categories: Moda Fabrics (should already be selected)

Keywords: None

Rating: 5 Stars

Description: This is a great fabric with swirls.

Modules Window Help ■ Eile Edit View Iools Modules Window Help	Easy Organizer Suite - [Marble Swirls]	- 0 ×
		11
Available Fabrics Marble S	wirls	Links
Find: Add Edit Delete		Add Delete
Expand All Collapse All		
Andover	Ádd Edit Image Delete	1
Art Gallery Fabrics		
* Name:	Marbie Swins	
Moda Fabrics	http://www.essyorgarizersule.com/moda-mable-swinks.jog	
Manufacturer	Moda Fabrics	
Northcott Line:	Austin Bluebind v	
ColorFamily:	Puple v	
Rivy Blake Deegne * <u>Cateories</u> .	Kervarda. Matrice Roccella MDS Lagoori Lakeside caberings Lakeside caberings Mater Moreal Moder Patrice Moder Patrice Moder Patrice Moder Patrice Moder Patrice Moder Patrice	
Rating:	☆ ☆ ☆ ☆ 5 Stars	
Description:	This is a great fabric with ewrite.	
* Required Field	Last Updated:	
- 981 Fabrics	Moda Fabrics	

6. You can add new Categories right from the Fabric Chart form. Just click on the Categories: link to open the Add Category form.

- 0 × Easy Organizer Suite - [Marble Swirls] Links Find: Edit Delete Add Expand All __ Collapse All Andover Add Edit Image Delete Art Gallery Fabrics Name: Marble Swirls Url: http://www.ea Visit Moda Fabrics Manufacturer Moda Fabrics Line: Austin Bluebird ColorFa Purple lley Blake Designs Categor Katarina Roccella KIDS Ke Lagoon Lakeside Gatherings Latte Maker Nysteria Natural History Rating 👷 🏫 🏫 🏠 5 Stars Descript This is a great fabric with Last Updated: Required Field 981 Fa

For this lesson, let's add a new Category. Click on the Categories: link.

7. The Add Category form will open.

Y
-

Enter the following information in the Add Category form:

Name: My Ultimate Favorite Fabrics

Parent: -- None --

Description: These are my all-time favorite fabrics.

You can add a picture to the Category, if you'd like. For the purposes of this lesson, we won't add a picture to the Category.

Click on OK to add the new category.

	Ad	dd Category		- • ×
Name:	My Ultimate Favorite Fabrics			
Parent:	- None -			Ŷ
Description:	These are my all-time favorite	fabrics.		^
Last Updated:	4/10/2015 4:22 PM			
* Required Field				
		Picture	<u>0</u> K	Cancel

You will see the new category in the Categories list box. To associate this new category with your new Fabric, click on the box next to My Ultimate Favorite Fabrics to put a check in it.

Available Fabrics	Marble Sw	irls		Links
Find:	-			
Add Edit Delete	-			Add Delete
Expand All Collapse All				
Andover				
			Add Edit Image Delete	
Art Gallery Fabrics	Name:	Marble Swirts		
Moda Fabrics	- Uri:	http://www.easyorganizersuite.com/mode-marble-swinls.jpg	Visit	
	Manufacturer:	Moda Fabrics	~	
My Ultimate Favorite Fabrics	Line:	Austin Bluebird	v	
	ColorFamily:	Puple		
Northcott	* Categories:	Maker		
Biley Blake Designs		Mineral Mineral		
		Mocha Mode Fabrics		
		My Ultimate Favorite Fabrics		
		Natural History		
		Northcott		
		Pansy Pat Bravo V		
	Rating:	★★★★★ 5 Stars		
	Description:	This is a great fabric with swife.	~	
		Last Updated:	~	
	- Required Field	Last opuareu.		
	required Field			
	- 981 Fabrics	Mode Fabrics		

8. You can also add new Keywords right from the Fabric Chart form. Just click on the Keywords: link to open the Add Keyword form.

S2	Easy Organizer Suite - [Marble Swirls]	- 0 ×
File Edit View Tools Modules Window Help		×
	A. 🖽 🌱 📕	
	e Swirls	Links
Find:		Add Delete
Add Edit Delete		
Expand All Collapse All		
Andover		
		Add Edit Image Delete
At Gallery Fabrics	Marble Swirls	
Moda Fabrics	http://www.easyorganizersuite.com/moda-marble-swints.jpg	Visit
Manufact	urer: Moda Fabrics	~
My Utimate Favorite Fabrics Line:	Austin Bluebird	~
ColorFan	vily: Puple	
Categoria	is. Maker Keywords.	
Biley Blake Designs	Mineral	
	Mocha	
	Moss My Ultimate Favorite Fabrics	
	Mysteria Natural History	
	Northcott Notes	
	Pansy Pat Bravo	
Rating:		
Descripti	on: This is a great fabric with swirls.	
	Last Updated:	<u>v</u>
* Required F		
Required P		
- 981 Fabrics	Moda Fabrics	

9. The Add Keyword form will open.

	Add Keyword	- 🗆 ×
Name:		
Last Updated:	3/29/2015 4:33 PM	
* Required Field		
	OK	Cancel

For this lesson, let's add a new Keyword. Click on the Keywords: link. Enter the following information in the Add Keyword form:

Name: Swirls

	Add Keyword 🛛 🗕 🗖 💦
• Name:	Swirls
Last Updated:	4/10/2015 4:26 PM
* Required Field	
	OK Cancel

Click on OK to add the new keyword. You will see the new keyword in the Keywords list box.

easyFabrics Organizer™ – How to Work with Fabric Charts

	× III 🖬 🕭 🛱			1
vailable Fabrics	Marble Sw	ds		Links
ind:				Add Dele
Add Edit Delete	-			
Expand All Collapse All				
Andover			Add Edit Image Delete	
Art Gallery Fabrics	l			
	* Name:	Marble Swirls		
Moda Fabrics	• Url:	http://www.easyorganizersuite.com/moda-marble-swirls.jpg	<u>⊻i</u> sit	
My Utimate Favorite Fabrics	Manufacturer:	Moda Fabrics	~	
My Oblinate Pavolite Pablics	Line:	Austin Bluebird	~	
Northcott	ColorFamily: Categories:	Puple V Maker Swirts		
Riley Blake Desgns	Latedries	Merer Mineral		
	Rating:	<mark>슻슻슻슻</mark> 5Stars v		
	Description:	This is a great fablic with swife.	^	
		Last Updated:		
	* Required Field			

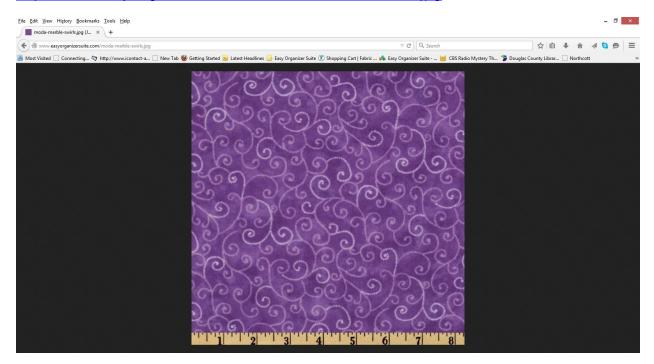
To associate this new keyword with your new Fabric, click on the box next to Flamingos to put a check in it.

A		Easy Organizer Suite - [Marble Swirls]			- 0 ×
◆ File Edit View Tools Modules Window □ □ □ □ □ □ □ □	Help × III 🔠 🙏 🛱	¥ 🗐				- 8
Available Fabrics Find: Add Edit	Marble Sv					Links Add Delete
Evand All Collapse All Collapse All Collapse All Ardover Ardover Ardover Mods Fabrics Mods Fabrics Mods Fabrics Mods Fabrics Rey Blake Designs	* Name: * Unt: Manufacturer: Line: ColorFamily: * <u>Calesories</u> Rating: Description:	Matche Swrks Http://www.exayorganizersuite.com/mods-matile-ewrits.pg Moda Fabrica Moda Fabrica Maker Moda Fabrica Maker Moda Fabrica Maker Moda Fabrica Maker Moda Fabrica Maker Moda Fabrica Moda Fabrica Maker Maker Moda Fabrica Maker Maker Maker Maker Maker Maker <	× Kernorde	Booto	Set Image Delete	
	[•] Required Field		Last Updated:		v	
	- 981 Fabrics			Moda Fabrics		1

10. To add a picture to the Fabric, click on the Edit Image button. You can either click on the Browse button to find an image on your file system, or you can enter the favicon.ico from the fabric.

•	Add/Edit Pi	cture			
File Name:					
File Name:			Brows	-	

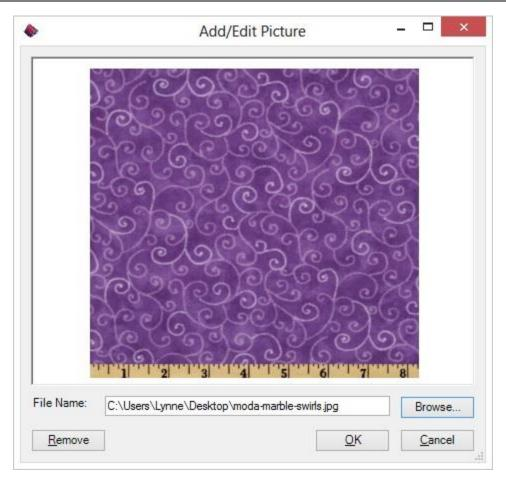
You can download fabric images from many of the fabric manufacturers' fabrics. For this lesson, go to the URL that was put in the Url of the Fabric Chart: <u>http://www.EasyOrganizerSuite.com/moda-marble-swirls.jpg</u>.



Right click on one of the fabric images. Select "Save Image As...". Select a folder and click on the Save button. Remember the name of the file and the folder where you saved the file. You may have to

Click on the Browse button of the Add Picture form and find an image on your file system. The image must be less than 63,999KB in size.

Once you find the image, then click on the Open button. The image will appear in the picture box and the file path will appear in the File Name textbox.



11. Click on OK to accept this image. You will now see the image in the picture box of the Fabric Chart.

▲ Eile Edit View Tools Modules Window	Help	Easy Organizer Suite - [Marble Swirls]	- 0 ×
〕 ≝ 🖬 🕼 🖉 🖉 🖉 🖓 🛍 📾	× 11 🖩 🔬 🖻		
Available Fabrics Find: Add Edit Delete Excand All — Collapse All	Marble Sv	iids	Add Delete
Andover Andover Andover Andover Moda Fabrics Moda Fabrics	• Name: • Url: Manufacturer:	Add Edit Image Delete Mattle Swife	
My Utmate Favorie Fabrics	Line: ColorFamily: • <u>Cateoories</u> : Rating:	Autri Bladid Puple Autri Bladid Autri Bla	
	Description:	This is a great fabric with events.	

easyFabrics Organizer™ – How to Work with Fabric Charts

12. Select File → Save from the menu to save your new fabric. You will see your new fabric under the category(ies) that you selected in the Available Fabrics pane.

a		Easy Organizer Suite - [Marble S	wirls]		- 0 ×
◆ File Edit View Tools Modules Window Help Image: Imag		🕸 🔳			- 6 ×
Available Fabrics	Marble Sw				Links
Add Edit Delete				Clicktoenlaree	Add Delete
Andover				Add Edit Image Delete	
Art Gallery Fabrics	Name:	Marble Swirts			
Moda Fabrics	Url:	http://www.easyorganizersuite.com/moda-marble-swirls.jpg		Visit	
	Manufacturer:	Moda Fabrics		v	
Austin Bluebird	Line:	Austin Bluebird		v	
Calypso Batiks	ColorFamily:	Puple v			
Caypeo bens Caypeo be		Mineral Kexee Moda Windo Fabrics Windo Fabrics Windo Fabrics Windo Fabrics Windo Fabrics Windo Fabrics Window Minerate Fabrics Natural History Natural History Notrota Notrota	iords;	Ø Swirts	
Petite Wovens		□ Pansy □ Pat Bravo □ Petal & Plume			
	Rating:	☆☆☆☆☆ 5 Stars ♥			
Primitive Muslin Flannels	Description:	This is a great fabric with swirls.		~	
B Summer Breeze III				\$	
	Required Field	Last L	Updated:	4/10/2015 4:33:19 PM	
Widflowers VII					
· · · · · · · · · · · · · · · · · · ·	981 Fabrics			Marble Swirts	

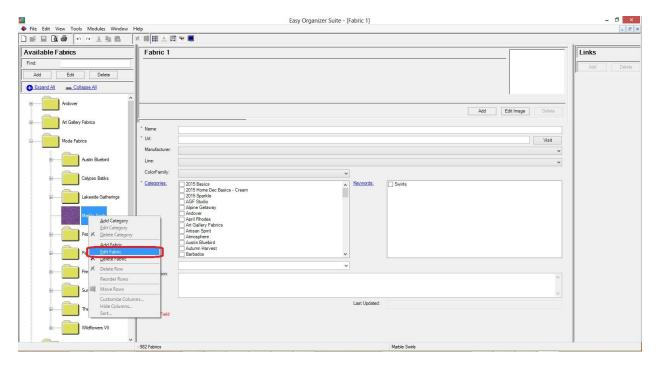
Congratulations! You have just added a new fabric!

Close the Marble Swirls chart to go to the Editing a Fabric section.

Editing a Fabric

Editing a fabric is really quite easy. First, you will need to open a fabric to edit.

 To open a fabric to edit, navigate through the Available Fabrics tree, expanding and collapsing the categories until you find the fabric that you want to edit. To open the fabric for editing, you can either double click on the Fabric in the Available Fabrics tree, or you can right click on the Fabric in the Available Fabrics tree and select Edit Fabric, or you can select Tools → Edit Fabric in the menu.



2. Change any of the information in the Fabric Chart.

For this lesson, let's update the name and description. Enter this information:

Name: Key West Purple Marble Swirls

Description: This is a great fabric with swirls. It has a purple background with white swirls.

2	Easy Organizer Suite - [Key West Purple Marble Swirls]	- 🗇 🗡
◆ Eile Edit Yiew Tools Modules Window Help □ <t< th=""><th>(課金) (日本) (日本) (日本) (日本) (日本) (日本) (日本) (日本</th><th>- 8 ×</th></t<>	(課金) (日本) (日本) (日本) (日本) (日本) (日本) (日本) (日本	- 8 ×
		I
Available Fabrics Ko	ey West Purple Marble Swirts	Links
Add Edit Delete		Add Delete
Andover	Add Edit Image Delete	
Art Gallery Fabrics	me: Key West Purple Mattie Swits	
Moda Fabrics		
	nufacturer: Moda Fabrics v	
Austin Bluebird	e: Austin Bluebird v	
Calvoso Batks	Puple v	
Lakeside Gatherings	Letzories: 2015 Basics - Cream A Kerwards: Swins	
Marble Swits		
Petite Prints	Artisan Spinit Datosphere Autosphere	
Petite Wovens	Autumn Harvest Barbados v	
	ting: 👷 👷 👷 🖞 Stars 🗸	
De Printive Musier Hornes De	Scription: This is a great fabric with swife. It has a purple background with white swife.	
Summer Breeze III	v.	
The Boat House	Last Updated: 4/10/2015 4.33 19 PM	
Wildflowers VII		
- 982 F	abrics	1

3. Now click File → Save to save your changes. You will notice that any changes made to the name of the Fabric can be seen in the Available Fabrics tree.

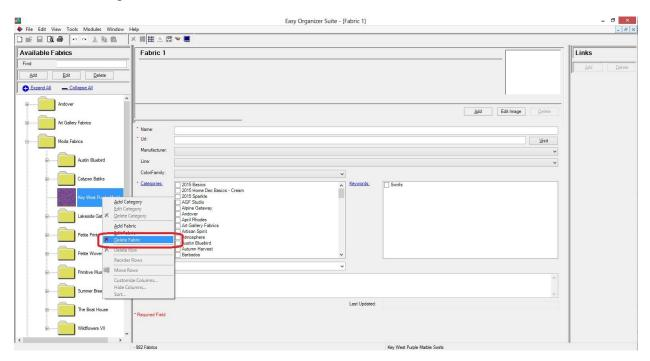
File Edit View Tools Modules Window	Help	Easy Organizer Suite - [Key W	est Purple Marble !	Swirls]	- 0 ×
	× III (III (A. II	i 👻 🛄			
Available Fabrics		Purple Marble Swirls		1 char and an	Links
Add Edit Delete Expand All					Add Delete
Andover				Add Edit Image Delete	
Art Gallery Fabrics	• Name: • Url:	Key West Purple Marble Swifs http://www.easyorganizersuite.com/moda-marble-swifs.jpg		Visit	
Austin Bluebird	Manufacturer: Line:	Moda Fabrics Austin Bluebird		v v	
Calypso Batks	ColorFamily:	Purple	 Keywords; 	V Swirls	
Key West Purple Marble	J	2015 Home Dec Basics - Cream 2015 Sparkle AGF Studio AGF Studio Andre Getaway Andrever		(L) Joints	
Lakeside Gatherings Petite Prints		April Rhodes Art Gallery Fabrics Artisan Sprit			
Pette Wovens		Atmosphere Austin Sluebird Autumn Harvest Barbados	v		
Primitive Muslin Flannels	Rating: Description:	☆☆☆☆☆☆ 5 Stars This is a great fabric with swirls. It has a purple background with white swirls.	~		
B Summer Breeze III				· · · · · · · · · · · · · · · · · · ·	
The Boat House	* Required Field		Last Updated:	4/10/2015 4:38:57 PM	
Widflowers VII					
11. T	000 Estates			Key West Durch Madda Code	

Congratulations! You have just edited a new fabric!

Close the Key West Purple Marble Swirls chart to go to the Deleting a Fabric Chart section.

Deleting a Fabric Chart

1. If you want to delete a Fabric, select the Fabric in the Available Fabrics tree and either right click and select Delete Fabric, or select Tools → Delete Fabric.



2. The system will ask you if you are sure, and if so, click on the Yes button to delete the Fabric. Otherwise, click on the No button.



3. If you selected Yes, then you will no longer see the Fabric in the Available Fabrics tree.

ilable Fabrics	Fabric 1					Links
t.	·				_	Add Dele
Add Edit Delete						The The
Expand All Collapse All						
Andover						
				Add	Edit Image Delete	
Art Gallery Fabrics	Name:					
Moda Fabrics	· Url:				Visit	
Moda Fabrics	Manufacturer:				visit	
Austin Bluebird	Line:				• •	
	ColorFamily;		~			
Calypso Batiks	· Categories:	2015 Basics	Keywords:	Swirls		
Lakeside Gatherings		2015 Home Dec Basics - Cream				
		AGF Studio				
Petite Prints		Andover				
		Art Gallery Fabrics				
Petite Wovens		Atmosphere				
Primitive Muslin Flannels		Autumn Harvest				
	Rating:		~			
Summer Breeze III	Description:					
The Boat House						
Ine Boat House					<u> </u>	
Wildflowers VII			Last Updated:			

Congratulations! You have now finished the How To Work With Fabrics Lesson.